# Lake Forest Hills Elementary School

3140 Lake Forest Dr, Augusta, GA 30909

(706)737-7317

Grades: K-5

Enrollment: 530 students

Note: For information on educator qualifications and other federal reporting requirements, click here. Discipline data are available in the K-12 Student Discipline Dashboard.

#### **Performance Snapshot**

- Lake Forest Hills Elementary School's overall performance is higher than 66% of schools in the state and is higher than its district.
- Its students' academic growth is higher than 73% of schools in the state and higher than its district.
- **56.3% of its 3rd grade students are** reading at or above the grade level target.
- Lake Forest Hills Elementary School is Beating the Odds, meaning that it performs better than similar schools.

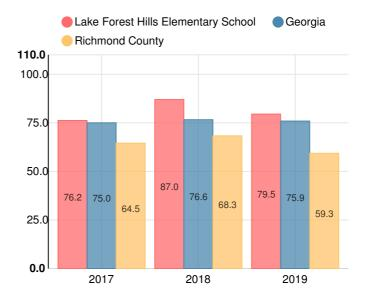
## School Wide

C79.5

Year	Lake Forest Hills Elementary School
2019	С
2018	В
2017	С
2016	В
2015	В

Grade conversion		
Α	90 - 100	
В	80 - 89.9	
С	70 - 79.9	
D	60 - 69.9	
F	0 - 59.9	

### **CCRPI Single Score**





**Student Mobility Rate** 

18.1%

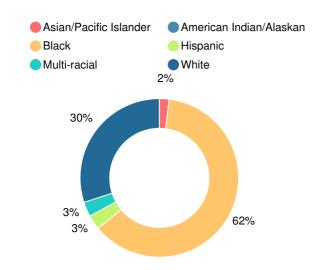
### **School Climate Star Rating**



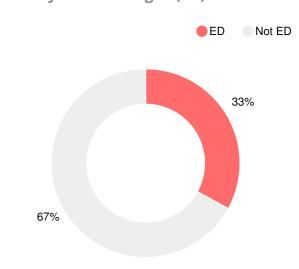
### **Per Pupil Expenditures**



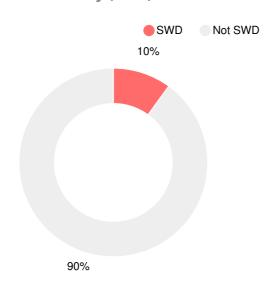
## Race/Ethnicity



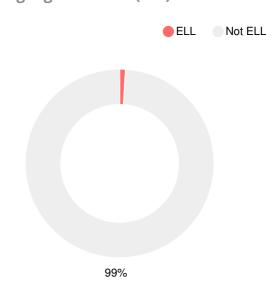
### **Economically Disadvantaged (ED)**



### Students with Disability (SWD)



### **English Language Learners (ELL)**





# Elementary

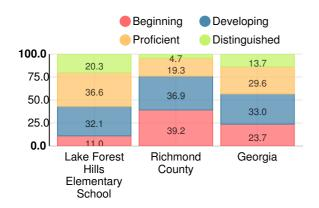
### **CCRPI Score**

### **Lake Forest Hills Elementary School**

Indicator	2019
Content Mastery	76.6
Progress	89.6
Closing Gaps	52.8
Readiness	86.3
CCRPI Score	79.5

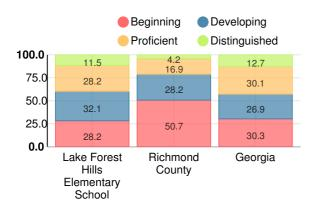
## **English**

Percent of students scoring in each performance level on 2019 Georgia Milestones for elementary grades



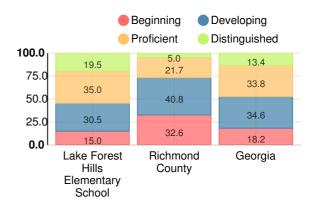
# Science

Percent of students scoring in each performance level on 2019 Georgia Milestones for elementary grades



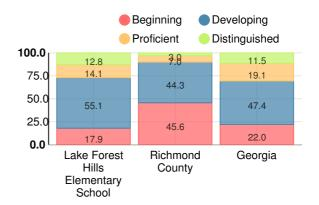
### **Mathematics**

Percent of students scoring in each performance level on 2019 Georgia Milestones for elementary grades



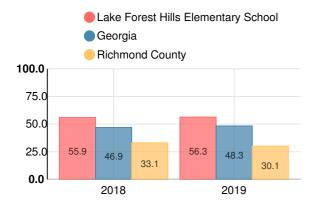
### **Social Studies**

Percent of students scoring in each performance level on 2019 Georgia Milestones for elementary grades



# Reading at or above the Grade Level Target (3rd Grade)

Percent of students in grade 3 achieving Lexile measure equal to or greater than 670



# Reading at or above the Grade Level Target (5th Grade)

Percent of students in grade 5 achieving Lexile measure equal to or greater than  $920\,$ 

